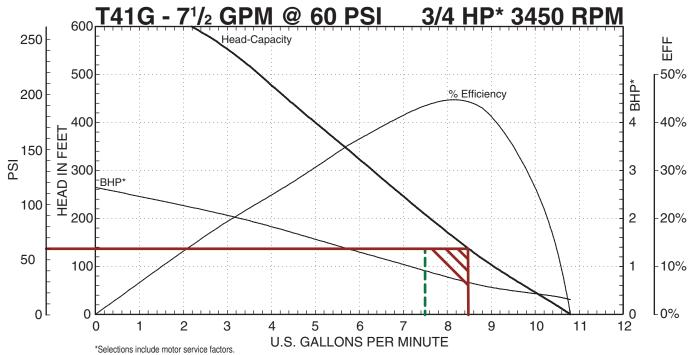
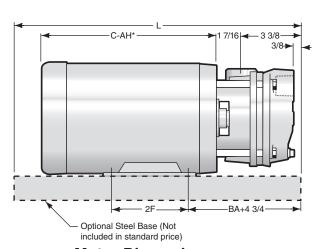
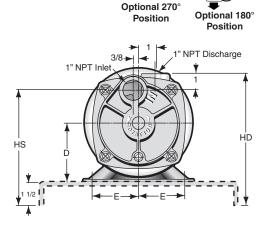
T41G Jockey Pump Submittal Sheet

Performance Curve



Dimensions





Standard 360°

Position

Optional 90° Position

3/4 Horepower Motor Dimensions

FRAME	D	BA+4 3/4	2F	Е	Н	HS	HD	L
56 C	3 1/2	7 3/8	3	2 7/16	5/16 - 18	7	8	18

NOTES

All dimensions in inches. May vary \pm ¼ inches. Not for construction purposes unless certified. *See motor dimensions for "C-AH" dimension (Varies depending on motor enclosure).

© Copyright 2019 MTH Tool Company, Inc.



401 West Main Street • Plano, IL 60545-1436 Phone: 630-552-4115 • Fax: 630-552-3688 Email: SALES@MTHPUMPS.COM http://WWW.MTHPUMPS.COM Dated February 2019 **Horizontal Close Coupled Design Specifications**

The contractor shall furnish (and install as shown on the plans) an MTH T41 Series horizontal close coupled regenerative turbine type pump model T41G size 1" by 1" of bronze fitted construction. Each pump shall have a capacity of ____GPM when operating at a total PSI of _____. Suction pressure will be ____feet with a liquid temperature of ____°F.

The pump is to be furnished with a mechanical seal with stainless steel metal parts, Buna elastomers, ceramic seat and carbon washer. A stainless steel shaft or a shaft sleeve shall be furnished in pumps up to three horsepower and a 316 stainless steel shaft in pumps five horsepower and larger.

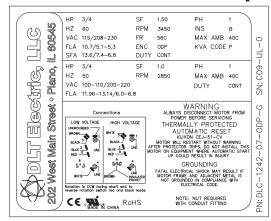
The pump casing shall be vertically split two piece, end suction and top discharge with water passageways accurately machined into each piece. The impeller shall be hydraulically self centering and no external adjustment shall be necessary.

The pump shall be close coupled to a standard NEMA "C" face 3/4 HP ___phase ___Hertz ___voltage ___RPM horizontal open drip proof motor. The motor shall be sized to prevent overloading at the highest head condition listed in the specifications.

1-Phase Bills of Materials

Item ID: 8C-T410GBFSCSXSAXX-CF71AD					
Item Description: T	410G BF T21 Cer C/C 3/4 HP 1/60/115/208-230V 3450 RPM	ODP Motor			
Item Number	Description	Qty Needed			
12-1068-01-457	Type 21 Rotating Element .875" Buna Seal	1			
1-2217-0G-543	T41 EG Motor Bracket, Teflon Coated	1			
2-2207-0G-543	T41 G Cover, Teflon Coated	1			
17-1390-01-181	Sleeve, Shaft, Brass	1			
15-1168-01-104	Setscrew, 18-8 SS	2			
125-1282-01-592	Seal Seat, 0.875 Ceramic, O-Ring Style	1			
22-4265-01-101	Plug, 1/8 SAE	1			
	Oring, -218 Buna Included w/ Seat	1			
7-3970-01-457	O Ring, -902 Buna (Drain Plug)	1			
7-2479-01-457	O Ring, -159 Buna	1			
	Motor, 56C-Face, DLT Electric, 3/4 Hp, 1 Phase, 2 Poles, ODP CC	1			
	Machine Bolt, 3/8-16 + 4"L	4			
	Key, Sleeve	1			
11-2227-0G-206	Impeller, T41G Bronze	1			
23-1022-01-104	Drive Key, 316SS	1			
14-1049-01-080	Drive Collar	1			


1-Phase Motor Nameplate



3-Phase Bills of Materials

Item ID: 8C-T410GBFSCSXSAXX-CF79ED						
Item Description: T	410G BF T21 Cer C/C 3/4 HP 3/60/208-230/460V 3450 RPM	ODP motor				
Item Number	Description	Qty Needed				
12-1068-01-457	Type 21 Rotating Element .875" Buna Seal	1				
1-2217-0G-543	T41 G Motor Bracket, Teflon Coated	1				
2-2207-0G-543	T41 G Cover, Teflon Coated	1				
17-1390-01-181	Sleeve, Shaft, Brass	1				
15-1168-01-104	Setscrew, 18-8 SS	2				
125-1282-01-592	Seal Seat, 0.875 Ceramic, O-Ring Style	1				
22-4265-01-101	Plug, 1/8 SAE	1				
135-1179-01-457	Oring, -218 Buna Included w/ Seat	1				
7-3970-01-457	O Ring, -902 Buna (Drain Plug)	1				
	O Ring, -159 Buna	1				
FRC-1250-07-ODP	3/4 HP 3/60/230/460V 3450 RPM ODP Bluffton [3/50/190/3802880]	1				
	Machine Bolt, 3/8-16 + 4"L	4				
23-1487-01-080	Key, Sleeve	1				
	Impeller, T41G Bronze	1				
23-1022-01-104	Drive Key, 316SS	1				
14-1049-01-080	Drive Collar	1				

3-Phase Motor Nameplate





401 West Main Street • Plano, IL 60545-1436 Phone: 630-552-4115 • Fax: 630-552-3688 Email: SALES@MTHPUMPS.COM http://WWW.MTHPUMPS.COM